DELUXE SWIVEL STOOLS

- This padded stool will provide workers with maximum comfort and support
- 360° swivel motion is ideal for workers who have repetitive side to side movement
- Seat easily adjusts to your selected height, just raise or lower the steel rod and lock securely in place
- 2" foam over a 1/2" plywood base and 1/2" foamed backrest
- All-welded frame constructed of 1" diameter 16-gauge steel
- 3/4" circular tube footrest
- Four-leg cluster design has a 22" spread giving them optimum stability
- Black vinyl upholstery with a royal grey frame
- Optional casters available



Model No.	Adjustable Height"	Seat Dimensions"	Wt. Ibs.
FC670	25-31	16 x 17	33
FC675	Set of 4 casters	-	2

SPECIALTY STOOLS

- Designed specifically for laboratories, medical offices and clean rooms
- 14" diameter, 3" high, vinyl covered seat
- Pneumatic mechanism to adjust the height
- Full foot ring is standard on stools with a 23" - 33" adjustable height, optional on the other stools
- Optional casters or glides available



MUR-VAN MANUFACTURING

Model No.		Adjustable	Wt.
Vinyl	Fabric	Height"	lbs.
CASTER	S		
OC785	OC791	16 - 22	14
OC786	OC792	21 - 28	18
OC787	OC793	23 - 33	20
GLIDES			
OC788	-	16 - 22	14
OC789	-	21 - 28	18
OC790	OC796	23 - 33	20

Model OC819 (optional footring) for heights 16"-22" and 21"-28" only

STATIONARY & ADJUSTABLE HEIGHT STOOLS



- Ruggedly built for long lasting service in a warehouse factory or office
- All-welded frame is a 7/8" diameter steel tube
- · Legs are braced with a 3/4" 18-gauge circular footrest for increased strength and stability
- 14" diameter embossed steel seat has a 1/8" tempered hardboard inlay
- Model FC656 has a 14 1/2" x 15" sq. seat and is reinforced by steel bars

- All stools have four chrome floor glides that won't damage floors
- On the adjustable models the telescopic legs have screw locks that adjust on 1" increments
- Contoured back rest constructed of 19-gauge steel
- · Colour: Royal grey

STATIONARY HEIGHT

	Model No.	العاسات	Seat Dimensions"	Wt.
_		Height"		
A.	FC649	24	14	20
В.	FC647	24	14	12
B.	FC648	30	14	14
Α	DJUST	ABLE HE	IGHT	
C.	FC653	25-33	14	12
D.	FC655	25-33	14	20
E.	FC656	18-26	14 1/2 x 15	18

SWIVEL STOOLS

- Seats made of 19-gauge embossed steel with 1/8" tempered hardboard inlay
- 1" diameter, 16-gauge steel frame all-welded tubing
- Circular 18-gauge footrest guarantees comfort and stability
- Heavy-duty rubber cushioned steel glides protect floors
 1" x 14 1/2" long steel
- T" x 14 1/2" long steel
 adjustment stem
 for easy height
 selection on all units
- 9 1/2" x 15 3/4" backrest is 4-way adjustable
- Optional casters available



Model No.	Adjustable Height"	Seat Dimensions"	Wt. lbs.
FC658	22-28	14	19
FC661	22-28	14	28
FC665	17-23	14 1/2 x 15	27
FC675	Set of 4 casters	-	2

SIT/STAND STOOLS

- Sit/stand stools dramatically reduce fatigue for workers unable to sit down on the job
- Can be positioned for up close work
 Model FC683 heavy gauge triangular glides
- provide safety, features a built-in footrest, a 15" wide x 13 7/8" high self skinning polyurethane seat mounted to an adjustable spring suspension frame that automatically tilts forward up to 15° while in use
- Removable seat attaches to frame with a double pin locking system which easily adjusts to 12 positions from 21" to 35"
- Model FC685 features a sturdy, tip proof 5-leg base with a padded comfortable "Bicycle style" seat
- Pneumatic height adjustment from 23 1/2" to 33 1/2"

Model No. FC683 Manual Adjustment
Model No. FC685 Pneumatic Adjustment



INDUSTRIAL SEATING

- Features a full 8" of pneumatic lift while seated
- Exclusive extension tube provides an adjustable height range of 17" to 35"
- Seats and backs are microcellular self skinning polyurethane foam which inhibits punctures, tears and moisture absorption
- Large 26" diameter 5 leg steel base with 2 1/2" diameter glides ensure stability and safety even at the highest levels
- Large wide angle footrests make it easy to step up into seat

FC680 w/double





FC681

Features 3" back rest height and 3" back rest depth adjustment.

Assembly required.

HOW WAVE TUBE TECHNOLOGY WORKS

Step 1





Step 2

-
Drop into
into base
buse
1

Step 3

Model	Dimens	ions"	
No.	Seat	Backrest	Footrests
FC680	18 1/2 x 17	15 3/4 x 9	3
FC681	16 1/4 x 16 1/4	14 1/2 x 9	1

STAG 4 ERGONOMIC SYNETIK SUPPORT STOOL



- · Enables users to work comfortably in three positions: sitting with back straight, kneeling with back straight, kneeling-bending with upper-body support
- Versatile: Can be used to work on the ground or low to the ground (from 0' to 5')
- Dual-density cushions, closed cell foam
- Naugahyde, antibacterial, antistatic, easy to maintain upholstery
- Optional rear and front tool trays also available
- Model OG347 is made especially for welders with burn-resistant upholstery





Model No.	Colour	
OG347	Brown/Beige	
OG348	Red/Grey	
OG349	Navy Blue/Yellow	

OG348

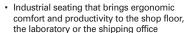
FOOTREST

- Fixed at a comfortable 8-degree angle to relieve muscle strain
- Removable 14-gauge platform has nine elevation positions which lock into place with a double locking pin
- Black powder coat paint finish and textured anti-slip covering on the platform
- Dimensions: 20" W x 13" D x 21" H

Model No. FC684



SHOPTECH ERGONOMIC HORIZON SEATING INDUSTRIAL STOOLS



- Durable, easy to clean, moulded polyurethane seating is the perfect solution for clean rooms or wipe down applications
- Model **OE088** has an overall height of 16-21" with a 19" wide by 14" deep seat
- Model OE089 sit/stand stool has an overall height of 26-36", seat is 13.5" W x 9.5" D with a 5" H x 6" W back

Model No.	Description	Wt. lbs.
OE088	Stool	20
OE089	Sit/stand	19



ERGONOMIC INDUSTRIAL SHOP SEATING

- · Industrial chairs featuring comfortable and supportive seating that is easy to clean
- Seats made of a soft moulded polyurethane material, backs formed to support the body for greater comfort and less fatigue
- Pneumatic height adjustment of 15" to 20.5'
- Adjustable back rest
- 5-prong poly on steel base with dual wheel carpet casters
- Optional chrome foot ring adds 10" to height
- Glides recommended with foot ring
- Model OC816 and OC821 task chairs have
- adjustable backrest height, depth and angle

Model		Wt.
No.	Description	lbs.
W/CA	STERS	
OC815	Operator's Chair	25
OC816	Task Chair	26.5
NH450	Operator's Chair w/stool kit	30
NH451	Task Chair w/stool kit	31.5

W/GLIDES		
OC820	Operator's Chair	25
OC821	Task Chair	26.5
NH452	Operator's Chair w/stool kit	30
NH453	Task Chair w/stool kit	31.5



H SEATING

ERGONOMIC SEATING

- Designed specifically for the industrial work place, food industry, or any application
- Provides workers with dynamic seating necessary for the maintenance of health and productivity
- Ergo stool offers a black self-skinned integral moulded polyurethane foam seat and back for durability and ease of maintenance
- Stool features proper lumbar support, swivel and water-fall seat and three nneumatic height adjustments

Model No.	Description	Adjustable Height"
2" SW	IVEL CARPET	CASTERS
C677	No footring	16 - 22
FC678	Footring	20 - 29
FC679	Footring	23 - 33





FC677





STENO CHAIR

- · A heavy-duty industrial chair at an economical price
- Comfortable 2 1/2" foam upholstered seat with a full 360° rotation
- Padded backrest with a floating spring action back hinge
- Standard black vinyl upholstery
- A five-prong base for increased stability
- Height adjustment from 17" to 22"
- Included: Five-swivel black nylon, twin wheel casters

Model No. OA276



MUR-VAN MANUFACTURING

ECONOMY DRAFTING CHAIR

- Pneumatic seat height control adjust from 24" to 31"
- Manual back height and depth adjustment
- Chrome-plated adjustable footring
- Five-star nylon-reinforced base for strength and durability
- Back dimensions: 16" W x 9.5" H
- Seat dimensions: 18 3/4" W x 16 5/8" D

Model		Wt.
No.	Colour	lbs.
OE096	Black	25
OE097	Dark Grey	25





PNEUMATIC SWIVEL STOOLS

- Height adj. 18" to 23"
- Black select fabric
- Weight: 10 lbs/2 cu. ft.

Model No. OD846

- 10" gas lift
- Height adj. 23" to 33"
- Options ST-03 stool kit (OC822)
- Weight: 12 lbs/2 cu. ft.

Model No. OD847





SCOOTER STOOL

- All-steel construction and soft rubber casters with ball bearing movement allow the Scooter stool to give rugged and versatile service
- · Tray shelf for tools or papers
- Capacity: 300 lbs.
- Shipped knocked down
- Ten year warranty

		·		
Model No.	Tray Diameter"	Seat Diameter"	Height"	Wt. Ibs.
OE848	15	13	14.5	10

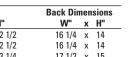


1405 & 1410 PREMIUM SERIES CHAIRS

- Task and operator chair
- Moulded foam cushions
- "One-touch" ergonomic chair controls
- Gas lift height adjustment
- Back height and depth adjustment
- · Seat and back angle adjustment on 1410 Series
- Optional arms
- and stool kit available
- Dual wheel carpet casters

Model No.			Seat Dimensions			ions	Back Dimensions			
Black	Grey	Description	W"	х	D"	х	H"	W"	х	H"
0E744	0E745	1405 Series chair	17 1/2	Х	18	Х	17-22 1/2	16 1/4	Х	14
OE746	OE747	1405 Series w/stool kit	17 1/2	Х	18	Х	17-22 1/2	16 1/4	Х	14
OE748	OE749	1410 Series multi functional	17 1/2	Х	18.5	Х	18-23 1/4	17 1/2	х	15

SEATING



TASK CHAIRS & ECONOMICAL STENO CHAIRS

- Pneumatic height adjustments
- Backrest height adjustments
- Five prong poly on steel base
- Dual wheel carpet casters
- · Stool kit available
- Optional arms
- Optional glides
- (recommended with stool kit)



Model No			Seat Dimensions	Back Dimensions	Wt.
Grey	Black	Description	W" x D" x H"	W" x H"	lbs.
ECO	NOMICA	AL STENO CHAIR	S		
OC309	OC310	w/o arms	18 x 17 x 17-22	16 1/2 x 11 1/2	30
OC311	OC312	w/fixed arms	18 x 17 x 17-22	16 1/2 x 11 1/2	32
OE092	0E093	w/stool kit	18 x 17 x 22-27	16 1/2 x 11 1/2	35
TASK	CHAIR	S			
OE094	0E095	w/stool kit	18 x 17 x 22-27	16 1/2 x 13 1/2	35

OPTIONS FOR CHAIRS

Model No. OA271 Loop Arm Kit (width adjustable)





Model No. OC323

T-Arm Kit (width &





Model No. OC822

Chrome Foot Ring







Model No. OD848 Fixed Arms







OC311

(OA269)

STENO CHAIR

- · A heavy-duty industrial chair at an economical price
- Comfortable 2 1/2" foam upholstered seat with a full 360° rotation
- Padded backrest with a floating spring action back hinge
- Standard black vinyl upholstery
- A five-prong base for increased stability
- Height adjustment from 17" to 22"
- Included: Five-swivel black nylon, twin wheel casters

Model No. OA276



MUR-VAN MANUFACTURING

ECONOMY DRAFTING CHAIR

- Pneumatic seat height control adjust from 24" to 31"
- Manual back height and depth adjustment
- Chrome-plated adjustable footring
- Five-star nylon-reinforced base for strength and durability
- Back dimensions: 16" W x 9.5" H
- Seat dimensions: 18 3/4" W x 16 5/8" D

Model		Wt.
No.	Colour	lbs.
OE096	Black	25
OE097	Dark Grey	25





PNEUMATIC SWIVEL STOOLS

- Height adj. 18" to 23"
- Black select fabric
- Weight: 10 lbs/2 cu. ft.

Model No. OD846

- 10" gas lift
- Height adj. 23" to 33"
- Options ST-03 stool kit (OC822)
- Weight: 12 lbs/2 cu. ft.

Model No. OD847





SCOOTER STOOL

- All-steel construction and soft rubber casters with ball bearing movement allow the Scooter stool to give rugged and versatile service
- · Tray shelf for tools or papers
- Capacity: 300 lbs.
- Shipped knocked down
- Ten year warranty

		·		
Model No.	Tray Diameter"	Seat Diameter"	Height"	Wt. Ibs.
OE848	15	13	14.5	10




1405 & 1410 PREMIUM SERIES CHAIRS

- Task and operator chair
- Moulded foam cushions
- "One-touch" ergonomic chair controls
- Gas lift height adjustment
- Back height and depth adjustment
- · Seat and back angle adjustment on 1410 Series
- Optional arms
- and stool kit available
- Dual wheel carpet casters

Model No.			Seat Dimensions			ions	Back Dimensions			
Black	Grey	Description	W"	х	D"	х	H"	W"	х	H"
0E744	0E745	1405 Series chair	17 1/2	Х	18	Х	17-22 1/2	16 1/4	Х	14
OE746	OE747	1405 Series w/stool kit	17 1/2	Х	18	Х	17-22 1/2	16 1/4	Х	14
OE748	OE749	1410 Series multi functional	17 1/2	Х	18.5	Х	18-23 1/4	17 1/2	х	15

SEATING



TASK CHAIRS & ECONOMICAL STENO CHAIRS

- Pneumatic height adjustments
- Backrest height adjustments
- Five prong poly on steel base
- Dual wheel carpet casters
- · Stool kit available
- Optional arms
- Optional glides
- (recommended with stool kit)



Model No			Seat Dimensions	Back Dimensions	Wt.
Grey	Black	Description	W" x D" x H"	W" x H"	lbs.
ECO	NOMICA	AL STENO CHAIR	S		
OC309	OC310	w/o arms	18 x 17 x 17-22	16 1/2 x 11 1/2	30
OC311	OC312	w/fixed arms	18 x 17 x 17-22	16 1/2 x 11 1/2	32
OE092	0E093	w/stool kit	18 x 17 x 22-27	16 1/2 x 11 1/2	35
TASK	CHAIR	S			
OE094	0E095	w/stool kit	18 x 17 x 22-27	16 1/2 x 13 1/2	35

OPTIONS FOR CHAIRS

Model No. OA271 Loop Arm Kit (width adjustable)





Model No. OC323

T-Arm Kit (width &





Model No. OC822

Chrome Foot Ring







Model No. OD848 Fixed Arms







OC311

(OA269)