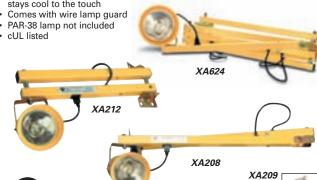
# DOCK EQUIPMENT & ACCESSORIES

Wire Lamp Guard

### **DOCK LIGHTS**

- The adjustable models allows flexible horizontal and vertical positioning
- 1 1/2", 14-gauge square steel tubing
- Two-piece wall bracket assures secure mounting

Available with either metal head or polycarbonate head which will not dent, bend or break, and stays cool to the touch



Model No.	Arm Length"	Head Type	Wt. lbs.
<b>ADJUST</b>	ABLE SINGLE S	TRUT	
XA213	40	Metal	16
XA208	60	Metal	21
DOUBLE	STRUT -HORIZ	ONTAL POSITION	ING ONLY
XA212	24	Metal	16
XA211	40	Metal	18
XA214	60	Metal	23
XA349	90	Metal	35
XA350	114	Metal	43
ADJUST/	ABLE DOUBLE	STRUT	
XA619	40	Metal	18
XA620	60	Metal	21
XA621	90	Metal	31
XA622	114	Metal	35
XA623	40	Polycarbonate	17
XA624	60	Polycarbonate	20
XA625	90	Polycarbonate	30
XA626	114	Polycarbonate	34

### **ACCESSORIES**

Model No.	Description
XA209	Replacement Wire Guard
XB235	Replacement PAR-38 lamp
XC224	Replacement metal head

### HALOGEN DOCKLIGHT

- 40' full extension
- Tempered glass lens with protective wire guard
- Light fixture can pivot up & down
- · Includes two 500W quartz halogen bulbs
- Arm has spare bulb holder built in
- Suitable for wet areas
- On/Off toggle switch
- 6' cord with ground
- cUL listed



# (E) LIND EQUIPMENT LTD.

Model No.	Arm Length"
VA672	40

Model No.	Arm Length"	Wt. Ibs.
XA673	40	15
XB149	Replacement bulb	-

## POLYCARBONATE HIGH PRESSURE SODIUM LAMP HEADS

### **ENERGY SAVER!**

- · Double strut construction for horizontal positioning
- 1 1/2", 14 gauge square steel tubing
- 50 W high pressure sodium lamp & lamp guard included
- · Offers a 63% energy savings over 150 W incandescent PAR floodlights



Model No.	Description	Wt. lbs.	Model No.	Description	Wt. lbs.
XA615	Extends 24"	14	XA617	Extends 60"	21
XA616	Extends 40"	17	XA618	Extends 90"	29
ACCESS	ORIES				
XB205	50 Watt F	liah Pressur	e Sodium Bulb		1

### **WARNING LIGHTS**

- Solid state flashing warning light suited for any industrial use, such as lift trucks, vans and shop cars
- · 75-90 flashes per minute
- · No motor to replace

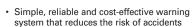


	Model No		
Amber	Blue	Red	Volts
XA321	XA324	XA325	12
XA193	XA334	XA332	24
XA320	XA331	XA330	36
XA322	XA329	XA333	48



## **LED STOP & GO LIGHT**

Loading Dock Stop & Go Light is a safety signaling device that alerts truck drivers and loading dock personnel to the safety status of docked or docking trucks.



- Establishes a clear line of communication between drivers and dock personnel
- Safety yellow polypropylene housing will not rust, pit, dent or corrode
- Shallow depth of unit (less than most dock bumpers) prevents damage to the Stop & Go Light
- Integral eyebrow-type sun visors create extended visibility
- Mounting holes conform to standard building specifications
- Units can be used indoors or outdoors
- Dimensions:
- 6 3/8" W x 3 3/4" D x 11 3/8" H. Lens diameter: 4 1/4"
- cUL approved
- Weight: 2 lbs.







	Model No.		
12 VDC	24 VDC	115 VAC	Description
XC100	XC101	XC102	Stop & Go – Drone Unit
XC103	XC104	XC105	Stop & Go – With Toggle Switch
XC106	XC107	XC108	Stop & Go – Set, including one of
			each of the above

**B100** 15937E

# CORD REELS & WORK LIGHTS



### *WORKLIGHTS*

- Weatherproof
- Tempered glass lens
- Chrome-plated, solid steel guard
- Shock-resistant double insulated wiring
- 500 watt colour-corrected quartz halogen bulb included
- 16-gauge heavy-duty chemical and abrasion resistant cord
- Powder-coated steel construction
- Rubber leg tips protect floors and surfaces
- · 1 year limited warranty

### 1'TO 3'TELESCOPIC

- 8' cord
- Collapsible steel base
- · Lights up to 6,000 sq. ft.

Model No. XA150



### 4' TO 8' TELESCOPIC

- Double-reinforced sandbaggable steel base expands to 48"
- 15' cord
- · Lights up to 7,000 sq. ft.

Model No. XA140

### 4'TO 8'TELESCOPIC TWIN

- Twin head independently adjustable 360°
- Two 10-A switches
- Double-reinforced sandbaggable steel base expands to 48"
- 15' cord
- Lights up to 14,000 sq. ft.

Model No. XA141

### **REPLACEMENT BULB ON ALL 3 STYLES**

(E) LIND EQUIPMENT LTD, Model No. XB149

## PORTABLE HALOGEN **WORK LIGHT**

- Quartz halogen fixture
- 500 watt bulb included
- Colour: Black and yellow
- · CSA approved

Model No. XA992

**REPLACEMENT BULB** 

Model No. XB149





# WEATHERPROOF

## QUARTZ HALOGEN **FIXTURES**

- Double fixture with adjustable tripod
- 500 W bulbs included
- Extended height: 7'
- CSA approved
- Colour: Yellow

REPLACEMENT BULB

Model No. XB149



## **WORK REELS**

### **INCANDESCENT WORK LIGHT REEL**

Incandescent work light is rated for a 75 W bulb. Includes switch and circuit breaker protected convenience outlet. Grounded metal guard with reflector protects the bulb.

### **EXTENSION REEL**

Triple outlet extension reel with reel circuit breaker.

### 13 W FLUORESCENT WORK LIGHT REEL

Includes switch, hanging hook, and full-length reflector. to

	olycarbonate shield is easily removed for amp replacement. Light output is 900 lun	nens.
Model No.	Description DESCENT WORK LIGHT REELS	XA154
XA640 XA155 XA921	20' 18/3 SVT cord, 7 A rating 30' 16/3 SJT cord, 10 A rating 50' 18/3 SVT cord, 7 A rating	
EXTEN	SION REELS	
XA154 XB281	30' 16/3 SJT cord, 10 A rating 30' 14/3 SJT cord, 13 A rating	XA289 (
FLUORI	ESCENT WORK LIGHT REEL	
XA289 XA412	40' 18/2 SJT cord 30' 16/3 SJT cord, 10 A outlet in light	LIND EQUIPMENT LTD.

### Model No. XA007



## FLUORESCENT **WORK LIGHTS**

- · Cool running
- · Shatter resistant polycarbonate tube
- Includes enclosed starter switch, rubber end caps, a full-length reflector, and hanging hook
- · Moisture and dust resistant
- Light output is 900 lumens
- Colour: Yellow

Model No. XA146

13 W, 10" length

15 W, 22" length

Model No. XA149,

• 25'. 18/2 SJTOW cord



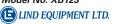
## INCANDESCENT HAND LAMPS

- 100-W explosion proof light provides 1600 lumens of light output
- CSA and UL approved for ClassDivision I Group C and D hazardous locations
- 16/3 SOOW cord with a nonexplosion proof plug (explosion proof plug is also available)

Model No. XA269 25' cord Model No. XA103 50' cord

REPLACEMENT BULB

Model No. XB123







## INCANDESCENT **WORK LIGHTS**

- · Rated for a 100 W bulb
- · Protected by heavy-gauge metal guard and reflector
- Includes circuit breaker protected convenience outlet, rated for a full 15 A capacity
- · Colour: Yellow · 14/3 SJTW cord
- Model No. XA175, 25 Model No. XA918, 50'





## RECHARGEABLE AC/DC **WORK LIGHT**

- 60 LEDs up to 100,000-hour bulb life
- Durable ABS plastic
- Up to 8 hours on a full charge
- Impact, oil and water resistant · Includes: Charger, car charger and powerful magnet

Model No. XC233



## FLUORESCENT **WORK LIGHTS**

- · Cool running fluorescent bulb
- Shatter resistant polycarbonate lamp shield
- Includes: full length reflector, switch and hook
- Models XB906, XB907 and XB967 also have a magnet mount and outlet



No.	Description	Length"
COM	PACT TWIN-TUBE	
XB906	13 W, 25' Cord, 16/3 SJT	13
XB907	13 W, 50' Cord, 16/3 SJT	13
XB967	26 W. 25' Cord. 16/3 SJT.	15

**Dual Twin-Tube** XA251 Replacement Bulb

### LINEAR FLUORESCENT

XR968 15 W, 25' cord, 18/2 SJT 26 Replacement Bulb

### LED WORK LIGHT

- 60 LED lights
- Heavy-duty 15' AC cord
- Heavy-duty 110 V adaptor
- 100,000 hours bulb life
- Water and oil resistant
- Hanging hook Unique On/Off switch

Model No. XC355

# **WORK LIGHTS & FLASHLIGHTS**

### **METAL HALIDE WORK LIGHTS**

- · Bright, durable and virtually indestructible
- Self-righting, highly durable work light
- · Internal ventilation system keeps light cold enough to touch
- String them in a series or use individually
- No set up, just plug it in
- Unique counter weighted design repositions to upright when knocked over
- Floating shock system protects bulb from jarring and striking
- Tough polycarbonate dome protects bulb from
- contact with hard objects and debris
- 8000-hour bulb life

Model No.	Mfg. No.	Light Output Lumens	Amps	Applications
XC332	WL175MH	15,000	1.6	Residential Construction, Remodelling, Light Manufacturing,
				Medium Rooms, Medium Outdoor Areas
XC334	WL400MH	40,000	3.6	Commercial Construction, Heavy Industry, Farm & Agriculture,
				Fire & Rescue, Large Area, Large Outdoor Area





### **ACCESSORIES**

Model No.	Mtg. No.	Description
XC335	WL52230	180° Arc Reflector Shield
REPLACE	MENT BULBS	
XB213	M175/U	Replacement Bulb for XC332
XB215	M400/U	Replacement Bulh for XC334

## SUPER SABRELITE®LASER SPOT™ 2000 SERIES

- · Watertight to 500'
- · Unbreakable ABS body, high impact polycarbonate lens
- Exclusive state-of-the-art Laser Spot™ xenon lamp module produces tightly focused collimated white light beam with 400% increased net candlepower
- Includes belt spring clip, stainless steel split ring and black lanyard
- Meets military specifications.
- Requires 3 C-cell alkaline batteries, not included
- Colours: Yellow or black. Length: 7 1/2'
- Diameter: 17/8"

Model No. XA129 Yellow Model No. XA130 Black

Model No. XB874 C Batteries, 12/pkg. Model No. XA012 Replacement bulb



## HEAVY-DUTY RUBBER FLASHLIGHT

- Durable rubber construction
- Ribbed body for sure grip
- Water and shock resistant
- Push-button switch for easy handling
- · Uses 2 D-cell batteries, not included
- · Colour: Black and yellow

Model No. SJ148

Model No. XA711 Replacement bulb

Model No. XB875 Batteries, D-cell, 12/pkg.





## LED ALUMINUM FLASHLIGHT SET

- · Set includes: 6-LED 12" flashlight, takes 3 D batteries 3-LED 8 1/4" flashlight, takes 3 AAA batteries
- · Anodized aluminum housing
- 100,000-hour bulb life
- Soft rubber grip handle
- Batteries not included

Model No. XC336



## MITYLITE™ 1900 SERIES

- Made of unbreakable space age hi-impact polycarbonate resin,
- 4 3/4" in length Laser Spot™ Xenon® lamp module provides 400% more light
- Equipped with a shirt clip, making it easy to fit into pockets, purses, tool kits, camera bags or glove compartments
- Safe to be used in gaseous or electrical hazardous environments
- · Non-submersible · Colour: Yellow

Approvals

Class I, Div 2: Group C,D, T3C UL CSA Class I, Div 2: Group ABCD, T3C Class II; Div 2; Group G

AUS Ex ia s IIB T4 IP67 Ex (CE) II 3 GD EEx nL IIC T4 135°C

Model No. XA027

**REPLACEMENT BULB** 

Model No. XA018

**ENERGIZER® BATTERIES** 



### Sold per package

Model	Mfg.		Qty	
No.	No.	Description	/Pkg	
<b>ALKALI</b>	NE INDUS	TRIAL PACKAGIN	G	
XB873	EN92	AAA/1,5 V	24	
XB872	EN91	AA/1,5 V	24	
XB874	EN94	C/1,5 V	12	
XB875	EN95	D/1,5 V	12	
XB876	EN22	9 V	12	
<b>ALKALI</b>	NE			
XB996	A76BP2	1,5 V, Instruments	2	
XA430	529	Lantern, 6 V, Spring	1	
XA432	521	Lantern, 6 V, Screw	1	

# **EXTENSION CORDS & LAMPS**

## THE PRO-TEC-TOR™ CIRCUIT BREAKER EXTENSION CORD

- The only extension cord with a circuit breaker that can be reset right at the outlet end
- Protects cord set from equipment overload, which can cause electrical fires
- Safety yellow SJTW cord

Model	Mfg.		Wire		Cord	Rating					
No.	No.	Description	Ga/Cond.	Voltage	Length'	Amps					
HEAVY-DUTY											
XA084	LE14-25CB	Single Outlet	14/3	125	25	15					
XA073	LE14-50CB	Single Outlet	14/3	125	50	15					
XB983	LE14-T6	Triple Outlet	14/3	125	6	15					
XA054	LE14-T25	Triple Outlet	14/3	125	25	15					
XA059	LE14-T50	Triple Outlet	14/3	125	50	15					
CONTRACTOR-DUTY											
XC057	LE12-T25	Triple Outlet	12/3	125	25	15					
XA055	LE12-T50	Triple Outlet	12/3	125	50	15					
XA056	LE12-T100	Triple Outlet	12/3	125	100	15					



## **LAMPS**













**OSRAM** 



Incandescent
Δ-19

Halogen PAR38

Compact Fluorescent MiniTwist

HID High Pressure Sodium

Nominal			Model	Mfg.				Qty/			Avg.	Lumen		
Watts	Lamp	Base	No.	No.		V	olts	Case	Description		life	output	L.C.L."	M.O.L."
INCANDESCENTS Sold per package of 2														
40	A-19	Med.	XB114		P/24/6000		)-125		Inside frost, long		6000 hrs		3 1/8	4 7/16
50	A-19	Med.	XB122		S/2P/RP/12		120		Inside frost, roug		1000 hrs		2	3 15/16
60	A-19	Med.	XB115		P/24/6000		)-125		Inside frost, long		6000 hrs		3 1/8	4 7/16
100 100	A-19 A-19	Med. Med.	XB117 XB123		2P/24/6000 S2PRP		)-125 120		Inside frost, long Inside frost, roug		6000 hrs 1000 hrs		3 1/8 2 7/8	4 7/16 4 7/16
Nominal	A-13	ivieu.	Model	Mfg.	1321 111		120	24	Oty/	ii service, 2/pkg.	1000 1113	Avg.	2 1/0	Beam
Watts	Lamp	Base	No.	No.				Volt		Description		life	CBCP	spread
<b>HALO</b>	GEN													Sold per each
20	MR-16	GU5.3	XC305	20MF	R16/FL35			12	20	Reflector, floo	d beam	4000 hrs	700	35°
50	MR-16	GU5.3	XB153	50MF	R16/FL40 (E	XN)		12	20	Reflector, floo	d beam	4000 hrs	2000	40°
50	PAR20	Med.	XB143		R20/CAP/N			130	15	Narrow flood		2500 hrs	1250	30°
50	PAR30	Med.	XB137		R30LN/CAF			130	15	Wide flood		2500 hrs	500	50°
75	PAR30	Med.	XB140		R30LN/CAF			130	15	Wide flood		2500 hrs	750	50°
45	PAR38	Med.	XB133		R38/CAP/S			130	15	Flood		2500 hrs	1600	30°
90 120	PAR38 PAR38	Med. Med.	XB135 XB235		.R38/CAP/S AR38/CAP/:			130 130	15 15	Flood Flood		2500 hrs 3000 hrs	3600 5000	30°
Nominal	Nomi	nal		Model	Mfg.	01 11 17 00	1001	100	Qty/			Avg.	0000	Initial lumen
Watts	lengt	:h"	Base	No.	No.				case	Description		life		output
<b>FLUOF</b>	RESCE													Sold per case
34	48		ed. Bipin	XB916			F40CV	//SS/ECO)	30	Cool white St		20000+ h		2700
60	96	Sir	ngle Pin	XB068		2/CW/SS			15	Cool white St	upersaver <sup>®</sup>	12000 h	rs	5300
Nominal					Model	Mfg.			Qty/	D		Avg.		Initial lumen
Watts	Lamp	M			No.	No.			case	Des	cription	life		output
COMP														Sold per each
13	MiniTw				KB913			ITWIST/B			0K, 82 CRI	8000 hr		800
9 13	T-4 T-4	6 7			KB277 KB275	CF9DS	5827 IS/841/	ECO	50 50		0K, 82 CRI 0K, 82 CRI	10000 hr 10000 hr		580 800
13	1-4	1.			Mfg.	Oty/	13/041/	LUU	Avg.		Approx. lum		3	Colour
Watts	Lamp	Base	No		ing. lo.	case	Des	cription	Avy. life (hı			(mean)	CRI	temp
HID - HIGH PRESSURE SODIUM Sold per ea											Sold per each			
50	E-17	Mediu	m <b>XB</b>	205 LI	J50/MED	20	Clea	ır	24000	+ 400	00	3600	22	1900K
150	E-17	Mediu	m <b>XB</b>	208 LI	J150/55V/ME	20	Clea	ır, 55 volt	24000	+ 158	00	13400	22	2100K
400	ET-18	Mogul	XB	<b>202</b> LI	J400/EC0	20	Clea	ır	24000	+ 500	00	45000	22	2100K
HID - I	VIETAL	. HALI	DE											Sold per each
175	BT-28	Mogul			1175/U	6	Clea	r, univ. bur				2000V, 10300H	65	4200K
250	BT-28	Mogul			1250/U	6		r, univ. bur				7000V, 14100H	65	4200K
400	BT-37	Mogul			1400/U	6		r, univ. bur				5000V, 20500H	65	4000K
1000	BT-56	Mogul	XB	<b>217</b> N	11000/U	6	Clea	r, univ. bur	n 15000V, 9	000H 110000V,	107800H 8	8000V, 86300H	65	4000K

\*Other lamps available upon request

B186